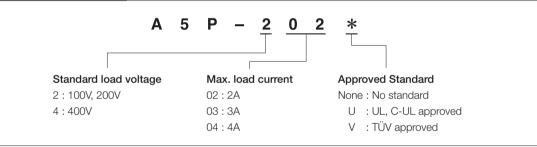
AC Solid State Relay AC Solid State Relay AS PARAMETER STATE OF THE STATE OF THE

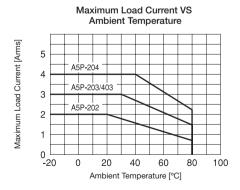
Features

- Resin casted molding type
- Available for PCB high-density packaging UL/C-UL/TÜV standard approved
- Dielectric strength between input and output at 3,000V/1 min. (V type)
- \bullet 3 \sim 24V input voltage
- UL/C-UL/TÜV standard approved (some items are not approved)
- 400V is available with A5P-403

Type Information



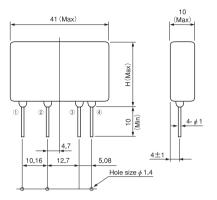
Characteristics



^{*} Description in the catalogue is subject to change without notice. Please read the specifications thoroughly before using.

^{*} Please contact JEL SYSTEM for further information.

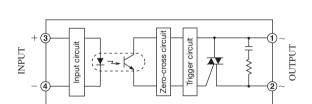
Dimensions (mm)



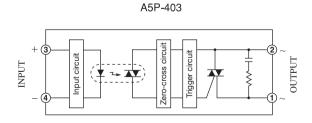
Model Size	H (mm)
A5P-202	26
A5P-203/403	26
A5P-204	31

Dimensions For PCB Design

Equivalent Circuit



A5P-202 □, 203 □, 204 □



 $[\]label{eq:continuous} \begin{tabular}{ll} \& \ Description in the catalogue is subject to change without notice. Please read the specifications thoroughly before using. \end{tabular}$

^{*} Please contact JEL SYSTEM for further information.

■ Ratings (Ta = 25°C)

	Item	Symbols	A5P-202U A5P-202V	A5P-203U A5P-203V	A5P-204U A5P-204V	A5P-403	Units
Output	Rated Load Voltage	_	120、240			400	VaCrms
	Maximum Load Current	Іомах	2	3	4	3	AACrms
	Maximum Load Voltage	Vомах	264			484	VACrms
	Peak Non Repetitive Off State Voltage	VDSM	600			VDRM = 800 *	V
	Peak 1 Cycle Surge Current	Isurge	30 (50Hz)	40 (50Hz)	50 (50Hz)	40 (50Hz)	А
	Frequency	f	50、60				Hz
Input	Maximum Input Voltage	VIMAX	24		8	VDC	
	Input Impedance	Rin	1500 ± 20 %		180 ± 20 %	Ω	
	Dielectric Strength	Viso	2,500/1min.(Between input and output) V type 3,000 /1min.(Between input and output) -			VACrms	
General	Isolation Resistance	Riso	10s and above DC500V(Between input and output)			d output)	Ω
	Operating Temperature Range	Topr	-20~+80			C	
	Storage Temperature Range	Тѕтѕ	-30~+100			c	

^{*} Peak Repetitive Off State Voltage VDRM

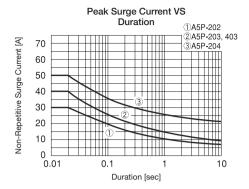
■ Electrical Characteristics

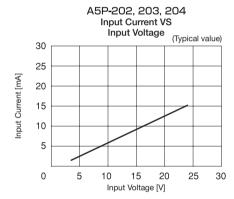
(Ta = 25 °C)

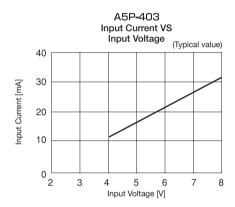
	ltem	Symbols	A5P-202U A5P-202V	A5P-203U A5P-203V	A5P-204U A5P-204V	A5P-403	Units
Output	Load Voltage Range	Vo	50~264		60~484	Vacrms	
	Off State Leakage Current	ILEK	5.0 and below(V ₀ =200V)		(5.0 and below V ₀ =400V)	mA _{ACrms}	
	On State Voltage Drop	VSAT	1.5 and below			Vacrms	
	Minimum Load Current	Iomin	20			mA	
Input	Input Voltage Range	Vı		3~24		4~8	VDC
	Operate Voltage	VP	3 and below		4 and below	VDC	
	Release Voltage	VD	l and above			VDC	
General	Operate Time	Ton	1/2 Cycle +1ms and below				
	Release Time	Toff	1/2 Cycle +1ms and below				
	Capacitance	Cio	15 and below 50 and below			PF	
	Zero Cross Turn On		Built In				
	Approved Standards		-U means UL, C-UL/ -V means TÜV —				

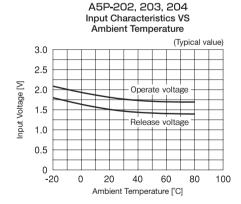
^{*} Description in the catalogue is subject to change without notice. Please read the specifications thoroughly before using.

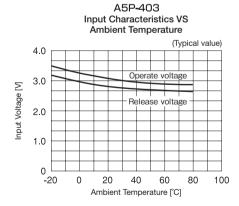
^{*} Please contact JEL SYSTEM for further information.











^{*} Description in the catalogue is subject to change without notice. Please read the specifications thoroughly before using.

^{*} Please contact JEL SYSTEM for further information.